JOSH GREEN, M.D. GOVERNOR KE KIA'ĀINA



DEPT. COMM. NO. 170

KEITH A. REGAN COMPTROLLER *KA LUNA HO'OMALU HANA LAULĀ*

CHRISTINE M. SAKUDA CHIEF INFORMATION OFFICER LUNA 'ENEHANA

STATE OF HAWAI'I | KA MOKU'ĀINA O HAWAI'I DEPARTMENT OF ACCOUNTING AND GENERAL SERVICES | KA 'OIHANA LOIHELU A LAWELAWE LAULĀ

OFFICE OF ENTERPRISE TECHNOLOGY SERVICES | KE'ENA HO'OLANA 'ENEHANA

P.O. BOX 119, HONOLULU, HAWAII 96810-0119

The Honorable Ronald D. Kouchi President of the Senate and Members of the Senate Hawai'i State Legislature State Capitol, Room 409 Honolulu, Hawai'i 96813 The Honorable Nadine K. Nakamura Speaker of the House and Members of the House Hawai'i State Legislature State Capitol, Room 431 Honolulu, Hawai'i 96813

Dear President Kouchi, Speaker Nakamura, and Members of the Legislature:


On behalf of the Information Privacy and Security Council, which is assigned to the Department of Accounting and General Services and chaired by the State Chief Information Officer, the Office of Enterprise Technology Services respectfully submits the attached Annual Summary Report on the government agencies' personal information systems, pursuant to HRS section 487N-5(d).

In accordance with HRS section 93-16, this report may be viewed electronically at http://ipsc.hawaii.gov/.

Sincerely,

Christine Sakuda
Chief Information Officer

Attachment



INFORMATION PRIVACY AND SECURITY COUNCIL

ANNUAL SUMMARY REPORT

December 19, 2024

SUBMITTED TO THE THIRTY-THIRD STATE LEGISLATURE

Information Privacy and Security Council Annual Summary Report

The Information Privacy and Security Council (IPSC) submits the following summary report on the existence and character of government agencies' personal information (PI) systems, pursuant to section 487N-5(d), Hawaii Revised Statutes (HRS).

The IPSC has received the individual annual reports submitted by government agencies of the State of Hawaii, City and County of Honolulu, Hawaii County, Maui County, and Kauai County, in accordance with HRS section 487N-7. Enclosed are the council's findings and summary of recent legislation to protect PI handled by government agencies.

BACKGROUND

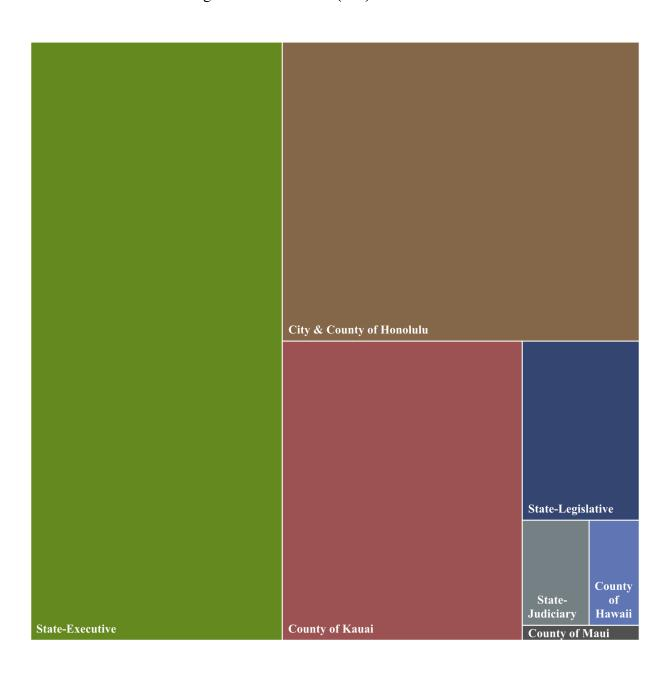
Any State or local government agency that maintains one or more personal information systems is required under section 487N-7, Hawaii Revised Statute (HRS), to submit to the IPSC an annual report on the existence and character of each PI system added or eliminated since the agency's previous annual report.

The IPSC continued with the "paperless" method of reporting to all jurisdictions and departments. All agencies had the option of using the IPSC's Privacy Impact Assessment (PIA) fillable PDF, accessible to agencies through the IPSC website (ipsc.hawaii.gov), to comply with their reporting requirement.

General Statistics

There was a total of **208** Privacy Impact Assessment (PIA) reports that were submitted this year. Below is a breakdown and summary of the government agencies that submitted a PIA report. For additional information, see **APPENDIX A – Collection Breakdown**.

- City & County of Honolulu: 61 (29%)
- County of Hawaii: 3 (1%)County of Kauai: 41 (20%)
- County of Maui: 1 (less than 1%)
- State of Hawaii Executive Branch: 86 (41%)
- State of Hawaii Judiciary Branch: 4 (2%)
- State of Hawaii Legislative Branch: 12 (6%)

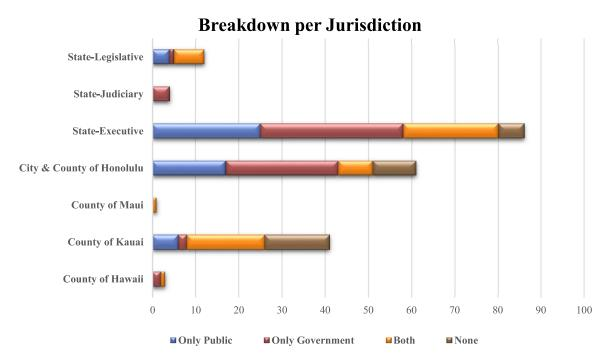


Data Landscape

75 government agencies reported they have systems/applications that collect Constituent and/or Government Employees information; 15% of agencies' systems/applications and/or the agency does not collect/contain personal information.

Below is a summary of the percentage of reported systems/applications that collect/contain such information:

- 27% collected/contained both Constituent and Government Employees
- 25% collected/contained only Constituent information
- 33% collected/contained only Government Employee information

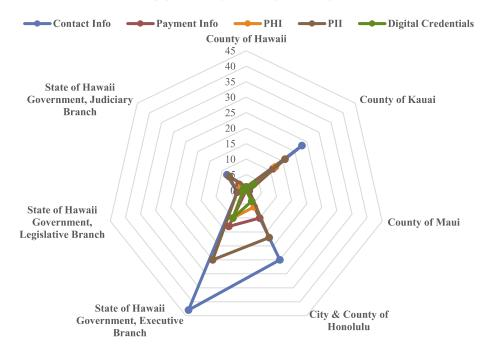


The following chart illustrates the responses from government agencies stating whether they collect personal information from Constituents and/or Government Employees.

Types of Personal Information	Constituents	Government Employees
Contact Information (e.g. Home/Business/ E-Mail Address, Phone Numbers, etc.)	39%	20%
Payment Information (e.g. Credit/Debit Card No, Financial Account No., etc.)	15%	7%
Protected Health Information (e.g. Medicare/Medicaid, patient information etc.)	12%	14%
Personal Identifiable Information (e.g. Social Security No., Driver's License No., etc.)	27%	21%
Digital Credentials (e.g. Security Codes/Passwords, Biometrics, etc.)	8%	5%
Human Resource - Employee Profile	0%	14%
Human Resource - Employee Payroll/Compensation	0%	12%
Human Resource - Employee Benefits/Beneficiary	0%	7%

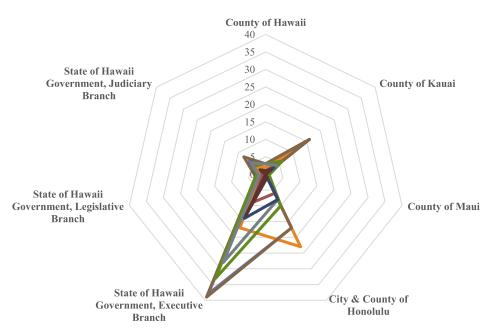
The table describes the types and percentage of Government Employees and Constituents personal information that is collected by agencies.

Constituent Information



Government Employee Information





Data landscape of Constituent (top) and Government Employee (bottom) personal information collected by agencies per total count of reported systems/application.

Data Origination and Volume

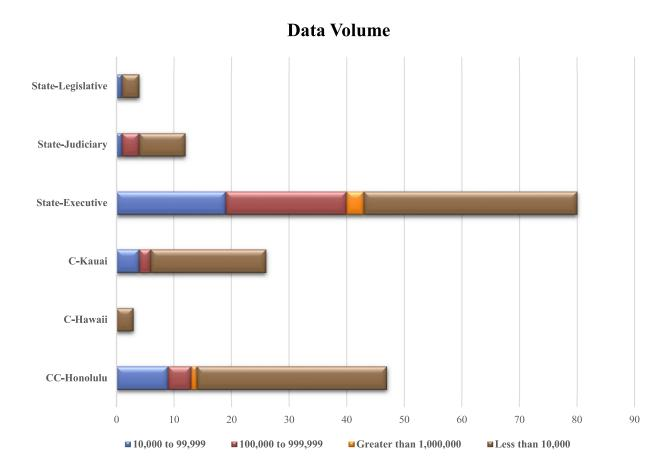
49% reported systems/applications receive personal information by the Constituent themselves, whereas **51%** are entered on behalf of the user by an internal agency staff, third-party source, and/or programmatically from another system.

For agencies who responded that the personal information is *entered on behalf of the user by an internal agency staff, third-party source, and/or programmatically from another system*:

- 48% stated that the information originated from other State, Local, Tribal, and Territorial (SLTT) government entities
- 34% stated that the information originated from Third-Party Vendors
- 6% stated that the information originated from other entities (Private Corporations, Non-profits, etc.)

Below is a summary and chart describing the volume of personal information collected/contained on agencies' systems/applications:

- 59% reported systems/applications collected/contained less than 10,000 records
- 19% reported systems/applications collected/contained between 10,000 to 99,999 records
- 17% reported systems/applications collected/contained between 100,000 to 999,999 records
- 2% reported that their systems/applications collected/contained more than 1,000,000 records

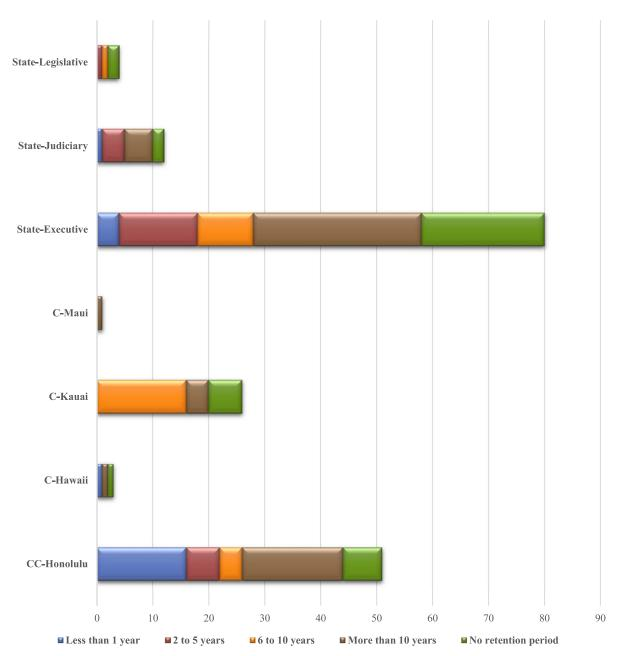


Data Retention

The following summary and graph describe the agencies' data retention period of personal information on reported systems/applications. The assessment summarizes that:

- 12% of reported systems/applications store personal information for less than 1 year
- 14% of reported systems/applications store personal information for 2 to 5 years
- 18% of reported systems/applications store personal information for 6 to 10 years
- 33% of reported systems/applications store personal information for more than 10 years

Data Retention Period

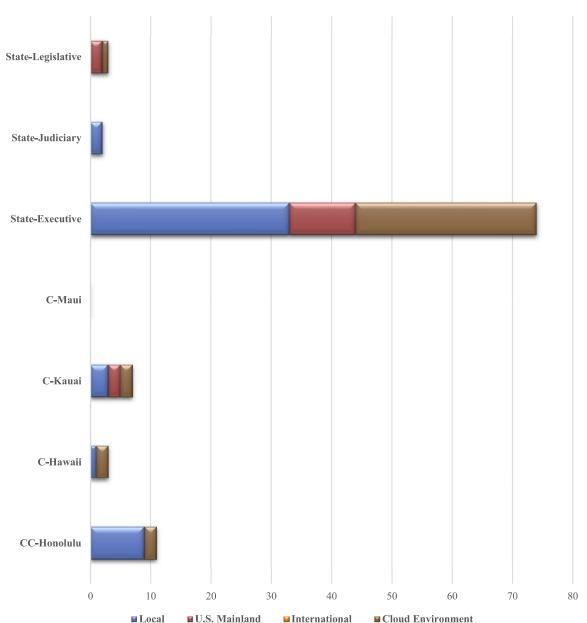


Data Backup

44% of government agencies reported that they have a backup strategy for the personal information they collect and store. Per the assessment's summary:

- 48% of reported systems/applications backup personal information Locally (within miles of the business)
- 15% of reported systems/applications backup personal information in the U.S. Mainland
- 37% of reported systems/applications backup personal information in Cloud Computing Environments
- No systems/applications store personal information Internationally

Data Backup Location

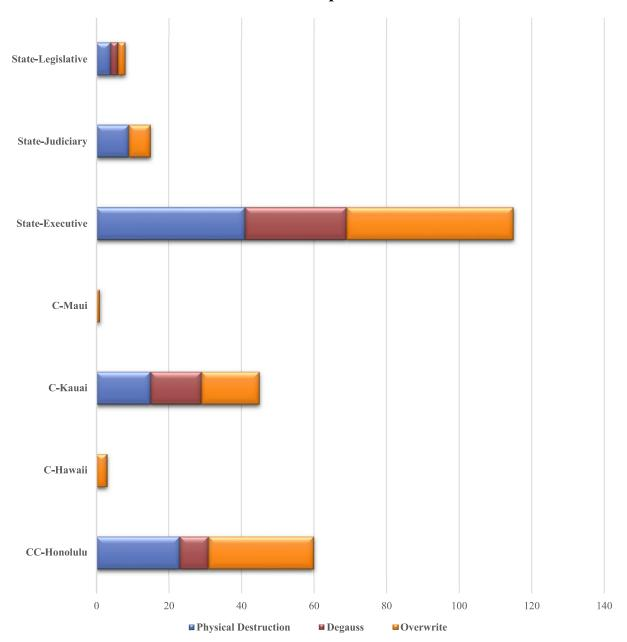


Data Disposal

The following summary and chart describe the data disposal practices performed by agencies once the personal information system/application is no longer needed:

- 37% of government agencies reported that they **physically destroy** their records with personal information
- 21% stated that they degauss their records
- 42% overwrite their data.

Data Disposal



User Access and Demographics

84% of government agencies responded that personal information is remotely accessible to the Public, internal users (e.g. government employees), third-party vendors, law enforcement, etc. To access personal information:

- 91% of reported systems/applications require users to authenticate (with a username and password)
- 39% require additional methods of authentication (e.g. Time-Based Security Codes, Biometric Verification, Security Questions, etc.)

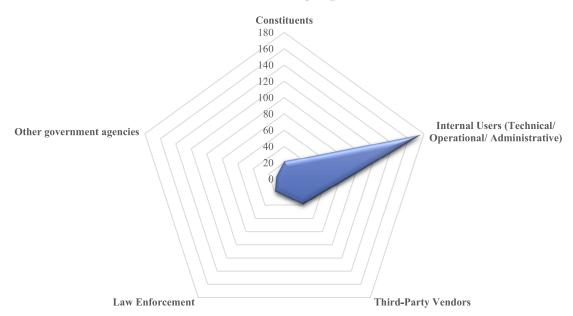
The following statistics and graph summarize the user demographics accessing and/or handling personal information.

Constituents: 8%Internal Users: 66%

Third-Party Vendors: 15%Law Enforcement: 7%

• Other government agencies: 4%

User Demographics



Web-based (e.g. web application, browser, etc.)	36%
Secured Network Shares (via virtual private network connection)	69%
Secured Terminal Services (via Secure Shell, Transfer via virtual private network connection)	6%

The following table describes agencies' responses on how personal information is accessible via secured means

APPENDIX A - Collection Breakdown

Below is a summary of government agencies that submitted PIA reports in 2024

City and County of Honolulu

Board of Water Supply

Corporation Counsel

Department of Budget and Fiscal Services

Department of Community Services

Department of Customer Services

Department of Design and Construction

Department of Emergency Management

Department of Emergency Medical Services

Department of Enterprise Services

Department of Environmental Services

Department of Facility Management

Department of Human Services

Department of Information Technology

Department of Land Management

Department of Parks and Recreation

Department of Planning and Permitting

Department of the Medical Examiner

Department of the Prosecuting Attorney

Department of Transportation Services

Honolulu Authority for Rapid Transportation

Honolulu Fire Department

Neighborhood Commission

Office of Economic Revitalization

Office of the City Auditor

Office of the Mayor

Royal Hawaiian Band

County of Hawaii

Department of Finance

Department of Human Resources

County of Kauai

Agency on Elderly Affairs

Agency on Transportation

Department of Finance

Department of Human Resources

Department of Planning

Department of Public Works

Department of Water

Kauai Emergency Management Agency

Kauai Fire Department

Kauai Police Department

Office of Boards & Commissions

Office of Economic Development

Office of Housing

Office of Liquor Control

Office of Parks and Recreation

Office of the County Attorney

Office of the County Clerk

Office of the Mayor

Prosecuting Attorney's Office

County of Maui

Maui Police Department, Records Division

State of Hawaii - Executive

Department of Accounting & General Services

Department of Attorney General - Child Support Enforcement Agency

Department of Attorney General - Legal

Department of Budget and Finance

Department of Business, Economic Development, & Tourism

Department of Commerce and Consumer Affairs

Department of Corrections and Rehabilitation

Department of Education

Department of Health

Department of Human Services

Department of Labor & Industrial Relations

Department of Land & Natural Resources

Department of Taxation

Department of Transportation - Administration Division

Department of Transportation - Highways Division

Office of the Governor

Office of the Lt. Governor

University of Hawaii System

State-Judiciary

Adult Client Services Branch

Fifth Circuit Court

Financial Services Department

Human Resources Department

Information Technology Systems Division

Third Circuit Court

State-Legislative

House of Representatives

Legislative Reference Bureau

Office of the Auditor